CSCE 463/612 Networks and Distributed Processing Fall 2024

Transport Layer IV

Dmitri Loguinov
Texas A&M University

October 15, 2024

- 3.1 Transport-layer services
- 3.2 Multiplexing and demultiplexing
- 3.3 Connectionless transport: UDP
- 3.4 Principles of reliable data transfer
- 3.5 Connection-oriented transport: TCP
 - Segment structure
 - Reliable data transfer
 - Flow control
 - Connection management
- 3.6 Principles of congestion control
- 3.7 TCP congestion control

TCP: Overview [RFCs: 793, 1122, 1323, 2001, 2018, 2581, 3390, 5681]

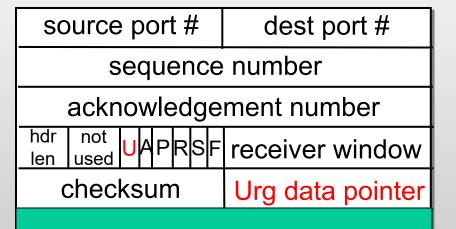
- Point-to-point (unicast):
 - One sender, one receiver
- Reliable, in-order byte stream:
 - Packet boundaries are not visible to the application
- Pipelined:
 - TCP congestion and flow control set window size
- Send & receive buffers
- socket door TCP send buffer segment TCP receive buffer

- Full duplex data:
 - Bi-directional data flow in same connection
- MSS: maximum segment size (excluding headers)
- Connection-oriented:
 - Handshaking (exchange of control msgs) initializes sender/receiver state before sending data
- Flow controlled:
 - Sender will not overwhelm receiver

- 3.1 Transport-layer services
- 3.2 Multiplexing and demultiplexing
- 3.3 Connectionless transport: UDP
- 3.4 Principles of reliable data transfer
- 3.5 Connection-oriented transport: TCP
 - Segment structure
 - Reliable data transfer
 - Flow control
 - Connection management
- 3.6 Principles of congestion control
- 3.7 TCP congestion control

TCP Segment Structure

- Sequence/ACK numbers
 - Count bytes, not segments
 - ACKs piggybacked on data packets
- Flags (U-A-P-R-S-F)
 - Urgent data (not used)
 - ACK field is valid
 - PUSH (reduce latency)
 - RST (reset connection)
 - SYN (connection request)
 - FIN (connection close)
- Hdr length in DWORDs (4-bit field)
 - Normally 20 bytes, but longer if options are present



32 bits

application data
(variable length)

Options (variable length)

TCP Seq. #'S and ACKs

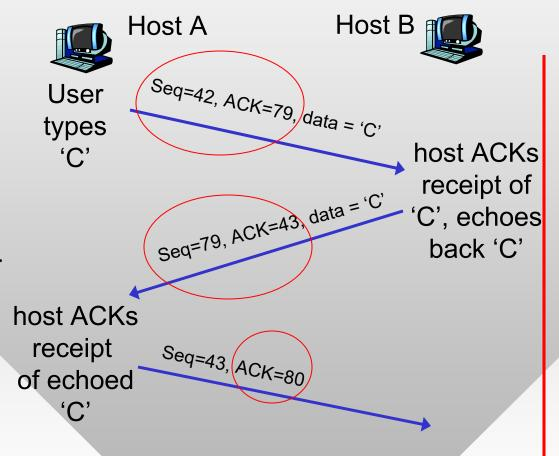
Seq. #'s:

 Sequence number of the first byte in segment's data

ACKs:

- Seq # of next byte expected from sender
- Cumulative ACK
- Q: how receiver handles out-of-order segments?

A: TCP spec doesn't say, up to implementor



Simple telnet scenario

time

TCP Round Trip Time and Timeout

- Q: how to set TCP timeout value (RTO)?
- Want it slightly larger than the next RTT
 - But the RTT varies
- Too short: premature timeout
 - Unnecessary retransmissions
- Too long: slow reaction to segment loss
 - Protocol may stall, exhibit low performance

- Idea: dynamically measure RTT, average these samples, then add safety margin
- SampleRTT: measured time from segment transmission until ACK receipt
 - Ignore retransmissions, why?
- SampleRTT will vary, want estimated RTT "smoother"
 - Average several recent measurements, not just current SampleRTT

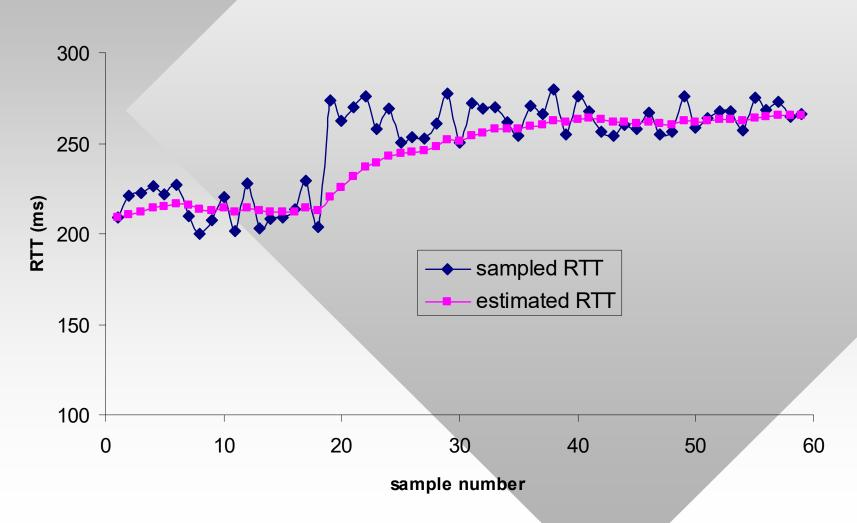
TCP Round Trip Time and Timeout

$$\texttt{EstimatedRTT}(n) = (1-\alpha) * \texttt{EstimatedRTT}(n-1) + \alpha * \texttt{SampleRTT}(n)$$

- Exponentially weighted moving average (EWMA)
 - Influence of past sample decreases exponentially fast
 - Typical value: $\alpha = 1/8$
- Task: derive a non-recursive formula for $\mathtt{EstimatedRTT}(n)$
 - Assume EstimatedRTT(0) = SampleRTT(0)
 - Let Y(n) = EstimatedRTT(n) and y(n) = SampleRTT(n)

$$Y(n) = (1 - \alpha)^n y(0) + \alpha \sum_{i=0}^{n-1} (1 - \alpha)^i y(n-i)$$

Example RTT Estimation:



TCP Round Trip Time and Timeout

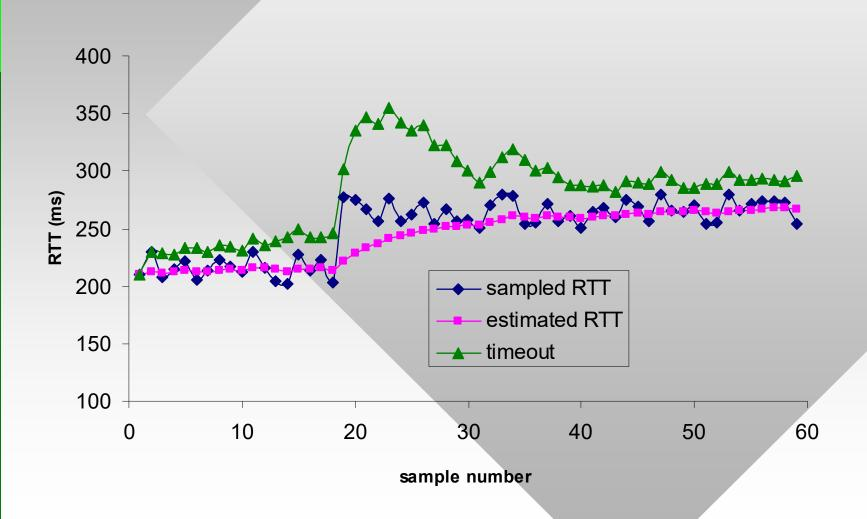
- Setting the timeout:
- EstimatedRTT plus a "safety margin"
 - Larger variation in EstimatedRTT → larger safety margin
- First estimate how much SampleRTT deviates from EstimatedRTT (typically, $\beta = 1/4$):

```
DevRTT(n) = (1-\beta)*DevRTT(n-1) + \beta*|SampleRTT(n)-EstimatedRTT(n)|
```

Then set retransmission timeout (RTO):

```
RTO(n) = EstimatedRTT(n) + 4*DevRTT(n)
```

Example Timeout Estimation:



- 3.1 Transport-layer services
- 3.2 Multiplexing and demultiplexing
- 3.3 Connectionless transport: UDP
- 3.4 Principles of reliable data transfer
- 3.5 Connection-oriented transport: TCP
 - Segment structure
 - Reliable data transfer
 - Flow control
 - Connection management
- 3.6 Principles of congestion control
- 3.7 TCP congestion control

TCP Reliable Data Transfer

- TCP creates rdt service on top of IP's unreliable service
 - Hybrid of Go-back-N and Selective Repeat
- Pipelined segments
- Cumulative acks
- TCP uses single retransmission timer
 - For the oldest unACK'ed packet
 - Retx only the base

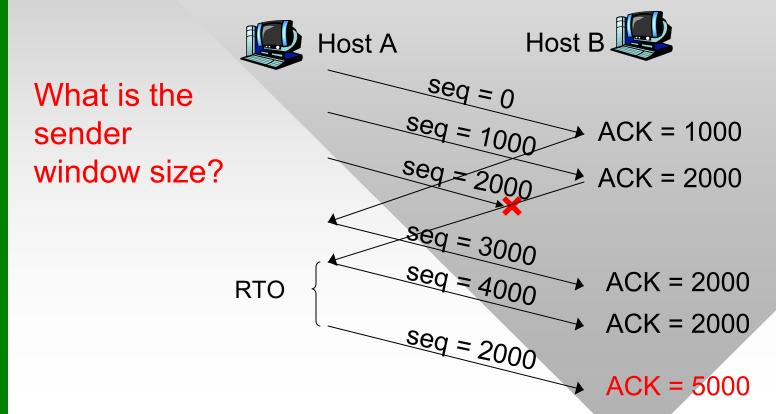
- Retransmissions are triggered by:
 - Timeout events
 - Duplicate acks
- Initially consider simplified TCP sender:
 - Ignore duplicate acks
 - Ignore flow control, congestion control

```
NextSeqNum = InitialSeqNum // random for each transfer
SendBase = InitialSeqNum
loop (forever) {
 switch(event) {
 (a) data received from application above (assuming it fits into window):
      create TCP segment with sequence number NextSeqNum
      if (timer currently not running)
             start timer
      pass segment to IP
      NextSeqNum = NextSeqNum + length(data)
 (b) timeout:
      retransmit pending segment with smallest sequence
      number (i.e., SendBase); restart timer
                                                    TCP Sender
 (c) ACK received, with ACK field value of y
   if (y > SendBase) {
                                                     (Simplified)
    SendBase = y
    if (there are currently not-yet-acknowledged segments)
       restart timer with latest RTO
    else cancel timer }
   end of loop forever */
```

TCP Seq. #'S and ACKs

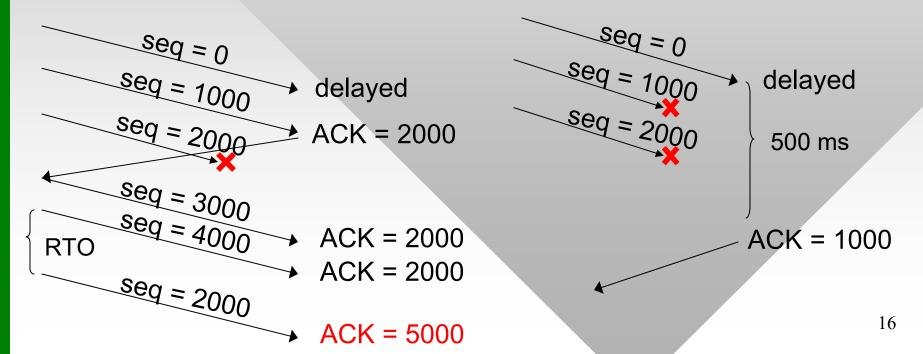
FTP Example:

 Suppose MSS = 1,000 bytes and the sender has a large file to transmit (we ignore seq field in ACKs and ACK field in data pkts)



TCP ACK Generation [RFC 1122, RFC 2581]

- Receiver immediately ACKs the base of its window in all cases except Nagle's algorithm:
 - For in-order arrival of packets, send ACKs for every pair of segments; if second segment of a pair not received in 500ms, ACK the first one alone



Fast Retransmit

- Time-out period often relatively long
 - Especially in the beginning of transfer (3 seconds in RFC 1122)
- Idea: infer loss via duplicate ACKs
 - Sender often sends many segments backto-back
 - If a segment is lost, there will be many duplicate ACKs

- If sender receives 3
 duplicate ACKs for its base,
 it assumes this packet was
 lost
 - Fast Retransmit: resend the base segment immediately (i.e., without waiting for RTO)
- Note that reordering may trigger unnecessary retx
 - To combat this problem, modern routers avoid loadbalancing packets of same flow along multiple paths

Fast Retransmit Algorithm:

already ACKed segment

```
(c) event: ACK received, with ACK field value of y
         if (y > SendBase) {
            SendBase = y; dupACK = 0;
            if (SendBase != NextSeqNum)
              restart timer with latest RTO;
           else
              cancel timer; // last pkt in window
         else if (y == SendBase) {
           dupACK++;
           if (dupACK == 3)
              { resend segment with sequence y; restart timer}
                                           fast retransmit
a duplicate ACK for
```

- 3.1 Transport-layer services
- 3.2 Multiplexing and demultiplexing
- 3.3 Connectionless transport: UDP
- 3.4 Principles of reliable data transfer
- 3.5 Connection-oriented transport: TCP
 - Segment structure
 - Reliable data transfer
 - Flow control
 - Connection management
- 3.6 Principles of congestion control
- 3.7 TCP congestion control

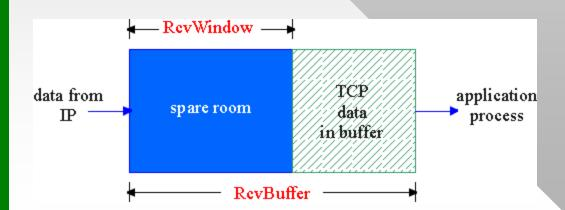
TCP Flow Control

- Assume packets received without loss, but the application does not call recv()
 - How to prevent sender from overflowing TCP buffer?

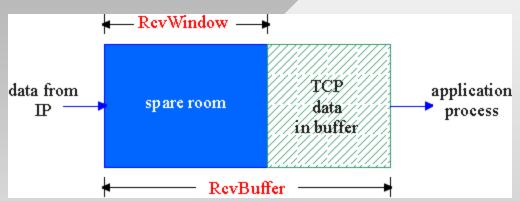
Flow control

Sender won't overflow receiver buffer by transmitting too much, too fast

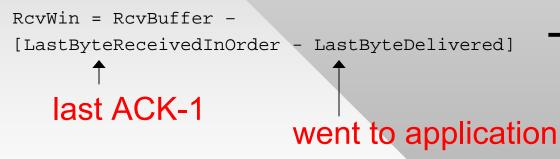
 Speed-matching service: sender rate to suit the receiving app's ability to process incoming data



TCP Flow Control: How It Works



Spare room in buffer



 Receiver advertises spare room by including value of RCvWin in segments

- Sender enforces
 seq < ACK + RcvWin
 - Guarantees receiver buffer doesn't overflow

Combining both constraints (sender, receiver):

seq < min(sndBase+sndWin, ACK+RcvWin)</pre>

- 3.1 Transport-layer services
- 3.2 Multiplexing and demultiplexing
- 3.3 Connectionless transport: UDP
- 3.4 Principles of reliable data transfer
- 3.5 Connection-oriented transport: TCP
 - Segment structure
 - Reliable data transfer
 - Flow control
 - Connection management
- 3.6 Principles of congestion control
- 3.7 TCP congestion control

TCP Connection Management

- Purpose of connection establishment:
 - Exchange initial seq #s
 - Exchange flow control info (i.e., RcvWin)
 - Negotiate options (SACK, large windows, etc.)

Three way handshake:

- Step 1: client sends
 TCP SYN to server
 - Specifies initial seq # X
 and buffer size RcvWin
 - No data, ACK bit = 0

- Step 2: server gets SYN, replies with SYN+ACK
 - Sends server initial seq # Y
 and buffer size RcvWin
 - No data, ACK val = X+1
- Step 3: client receives SYN+ACK, replies with ACK segment
 - Seq = X+1, ACK val = Y+1
 - May contain regular data, but many servers will break
- Step 4: regular packets
 - Seq = X+1, ACK = Y+1

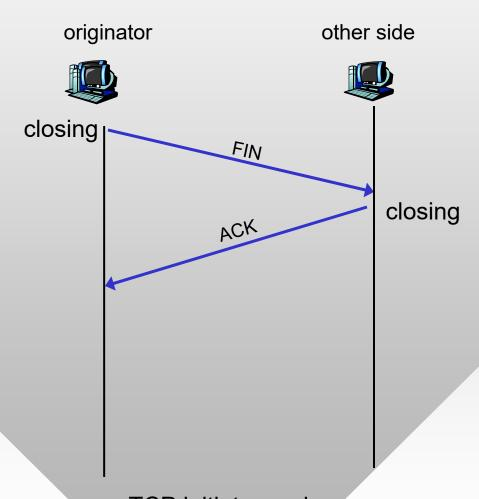
TCP Connection Management (Cont.)

Closing a connection:

 Closing a socket: closesocket(sock);

Step 1: originator end system sends TCP FIN control segment to server

Step 2: other side receives FIN, replies with ACK. Connection in "closing" state, sends FIN



TCP initiates a close when it has all ACKs for the transmitted data

TCP Connection Management (Cont.)

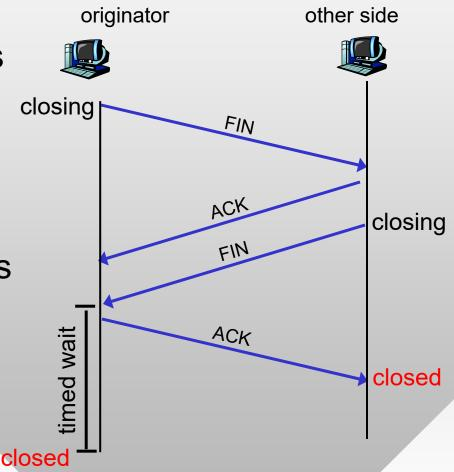
Step 3: originator receives FIN, replies with ACK

 Enters "timed wait" - will respond with ACK to received FINs

Step 4: other side receives

ACK; its connection considered closed

Step 5: after a timeout (TIME_WAIT state lasts 240 seconds), originator's connection is closed as well



birectional transfer means both sides must agree to close